



20th Anniversary

OWNING IT

The year 2009 presented a mixed bag of opportunities and challenges to the largest security dealers, and resiliency ruled.

By Laura E. Stepanek, Editor

he story of the 100 largest security dealers and how they performed in 2009 can be told in a Twitter update of 140 characters or less: The SDM 100 is waging war on the economy and winning. RMR up 6 percent. Sales revenue down slightly. Profits up. www.sdmmag. com (Hope you will retweet.)

Now in its 20th year of publication, the SDM 100 — a ranking by recurring monthly revenue (RMR) of the largest security dealer companies in the United States — continues to prove that security services are a necessity in America's homes and businesses, and that clients are finding ways to fund both system sales and services. That proof is found in a solid 6 percent growth in RMR and 2 percent growth in total annual revenue in 2009 compared with 2008. While sales revenue totals were slightly

The SDM 100 Celebrates 20 Years!

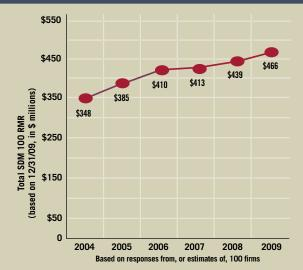
To commemorate the occasion, we commissioned Melissa Courville of DICE Corp., to create illustrations of the SDM 100 leaders based on photographs they sent to *SDM*. This remarkable piece of art was produced as a poster and printed on the reverse side of the cover. In addition, all SDM 100 dealers will receive five free posters of this artwork. The front cover of this issue, as well as the artwork above, features the leaders of the top 10 dealers as ranked on the 2010 SDM 100. (See page 3 for identifications.)

There is special coverage of the SDM 100, its beginnings, and reaction from ranked companies, beginning on page 43.





RMR Increased 6% in 2009



Source: 2010 SDM 100, SDM Magazine, May 2010

Recurring monthly revenue (RMR) — a prime revenue category for SDM 100 companies — improved 6 percent in 2009, compared with 6 percent in 2008, and 14 percent (adjusted) growth in 2007. RMR is derived from customer billing for services such as monitoring, contracted maintenance, and leasing of security systems.

Up and Comers

These eight security businesses are on the rise. All have RMR greater than \$100,000, but none made the RMR cut-off for the SDM 100 this year. Some are new to this report, while others have been ranked previously on the SDM 100.

Company	RMR, Dec. 31, 2009
SNC, Inc. Hutchinson, Kansas	\$161,015
Briscoe Protective Systems Inc. Centereach, N.Y.	\$160,218
United Alarm Service Inc. Brookfield,Conn.	\$160,000
Global Technology Solutions Vancouver, Wash.	\$145,416
Sonitrol of Pittsburgh Pittsburgh, Pa.	\$143,256
CoSecurity Grapevine, Texas	\$133,000
Audio Sentry Corp. Fraser, Mich.	\$129,693
S.V.I. Systems Inc. Stuart, Fla.	\$126,843

off compared with the prior year, sales efforts were sufficient to cover losses from attrition and even build up RMR.

"We had 33 percent growth, so it was a great market for us in 2009," claims No. 39-ranked Power Home Technologies, of Raleigh, N.C. "There is more awareness out there than ever before."

No. 13 ranked Protect America Inc., Round Rock, Texas, reports that, "Demand for security was as strong as in prior years; however, it took more marketing and sales effort to reach the market and close sales."

That effort apparently paid off. Among the top 10 companies, all but one posted better RMR. Among all 100 companies, 86 posted better RMR; in some cases, a significant increase.

No. 1 ranked ADT reported 4 percent RMR growth. And while ADT's parent early this year announced its intent to acquire No. 2 Broadview Security, the transaction had not been finalized at the time of this writing. Broadview Security is ranked separately based on its 2009 performance.

SDM 100 dealers earn their revenues from the sale, installation, service and monitoring of electronic security systems, such as intrusion and fire alarm, access control, video surveillance, and related low-voltage systems.

The SDM 100 does not measure profit performance; it measures revenue performance. However, dealers were asked to describe how the recession affected their profit in 2009. The results were not all positive. Many companies struggled; but a majority responded with good results, such as No. 11, ASG Security, which reported its best profit year on record. "However, the recession did put increased pressure on customer retention. More customers canceled for an inability to pay than in previous years," it said.

One noticeable difference in 2009 is that the total number of subscribers is slightly below last year's — at 12.6 million subscribers, or customers, versus 12.9 million in 2008. The good news is that this is still above the 2007 customer total. ADT accounts for approximately 5 million subscribers in North America.

Many companies agreed that debt collection was a strong negative last year. No. 59, Habitec Security, Toledo, Ohio, reports that while its profitability was exceptionally strong, "bad debt expense was slightly higher than in 2008 on account of high unemployment and business failures in our geographic region."

It seems those who prepared early were in the best position to weather the storm. "We were fortunate enough to improve our operating efficiencies early in the game, which allowed us to still perform well in a down economy," reveals Nashville, Tenn.-based ADS Security, ranked No. 23. ADS improved its RMR from \$1.69 million in 2008 to \$1.78 million in 2009.

At Crime Prevention Security Systems, Gainesville, Fla., ranked No. 82, the company experienced an increase in

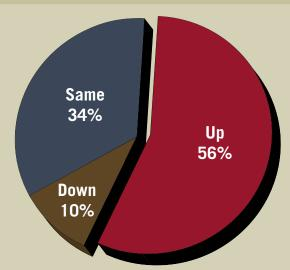




RANK 2010	RANK 2009	COMPANY	RECURRING MONTHLY REVENUE, DEC. 31, 2009	RMR COMPARED WITH DEC. 31, 2008	SUBSCRIBERS	SALES REVENUE, RES. INSTALLS	SALES REVENUE, Non-Res. Installs	GROSS REVENUE 2009 (\$ MIL)	FULL TIME Employees L	NO. OF Locations
1	1	ADT Security Services Inc. Boca Raton, Fla.	\$232,200,000	仓	5,000,000 e	na	\$1,700,000,000e	\$4,200,000,000	24,000e	240e
2	2	Broadview Security Irving, Texas	\$44,200,000	仓	1,359,000	na	na	\$565,100,000	3,400	68
3	3	Protection One Lawrence, Kansas	\$25,100,000	Û	1,431,279	na	na	\$368,052,000	2,612	65
4	4	Monitronics International Inc. Dallas, Texas	\$22,193,000	仓	522,403	na	na	\$253,329,000	746	1
5	5	Stanley CSS Naperville, III.	\$17,633,333	仓	597,000	na	\$252,997,000	\$465,300,000	1,950	75
6	7	APX Alarm Security Solutions Inc. Provo, Utah	\$13,255,737	仓	349,980	\$6,187,604	na	\$142,138,412	8,851	1
7	6	Slomin's Inc. Hicksville, N.Y.	\$11,608,730	仓	267,469	\$33,734,395	\$23,633,222	\$203,064,134	674	7
8	8	Vector Security Inc. Pittsburgh, Pa.	\$8,450,000	仓	451,182	\$9,055,000	\$55,423,000	\$174,000,000	933	36
9	9	Guardian Protection Services Warrendale, Pa.	\$6,949,146	仓	215,677	\$39,711,350	\$9,469,038	\$123,805,684	971	19
10	10	Bay Alarm Company Pacheco, Calif.	\$5,874,000	仓	103,938	\$4,072,000	\$11,050,000	\$89,567,000	573	13
11	11	ASG Security Beltsville, Md.	\$5,372,163	仓	132,915	\$3,914,000	\$24,329,000	\$94,665,000	717	15
12	13	Interface Security Systems & The Greater Alarm Company (in Calif.) Earth City, Mo.		仓	197,910	\$2,046,000	\$17,518,699	\$67,501,021	582	24

No. 1 – ADT parent, Tyco International Ltd., announced intent to acquire Broadview Security (formerly ranked as Brink's Home Security, Brink's Business Security) in a cash-and-stock deal worth \$2 billion. Some information for ADT was estimated (e). ■ No. 2 – Formerly ranked as Brink's Home Security, Brink's Business Security (see footnote No. 1). ■ No. 3 – \$3,000,000 RMR is from non-owned accounts. ■ No. 4 – \$708,000 RMR is from non-owned accounts. ■ No. 5 – SDM's 2009 Dealer of the Year. ■ No. 8 – \$42,000 RMR is from non-owned accounts. Acquisition of Certified Security added 17,000 monitored accounts and a staff of 90 people. ■ No. 9 – \$36,009 is from non-owned accounts. ■ No. 11 – SDM's 2008 Dealer of the Year. Purchased 17,900 subscriber accounts.

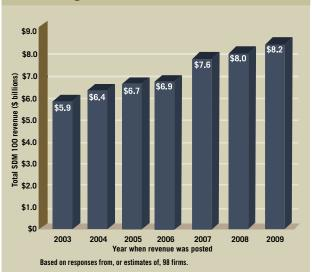
Outlook For 2010 Is Generally Positive



Source: 2010 SDM 100, SDM Magazine, May 2010

More than half of SDM 100 dealers (56 percent) thinks 2010 will provide increased revenues compared with last year. That's a much more positive response than in 2009, when only 39 percent expected better revenues.

2009 Total Revenue Grew by 2%



Source: 2010 SDM 100, SDM Magazine, May 2010

Total annual revenue among the SDM 100 was \$8.19 billion, or 2 percent stronger in 2009 compared with the prior year. By contrast, total annual revenue increased 10 percent in 2007 and 5 percent in 2008.





RANK 2010	RANK 2009	COMPANY	RECURRING MONTHLY REVENUE, DEC. 31, 2009	RMR COMPARED WITH DEC. 31, 2008	SUBSCRIBERS	SALES REVENUE, RES. INSTALLS	SALES REVENUE, Non-Res. Installs	GROSS REVENUE 2009 (\$ MIL)	FULL TIME Employees	NO. OF Locations
13	12	Protect America Inc. Round Rock, Texas	\$3,814,200	仓	151,284	\$3,177,000	na	\$41,500,000	300	1
14	16	Central Security Group Tulsa, Okla.	\$3,587,176	仓	127,152	\$290,000	\$36,235	\$42,342,601	185	5
15	14	Devcon Security Services Corp. Hollywood, Fla.	\$3,470,472	$\hat{\mathbb{T}}$	138,000	na	na	\$54,000,000	422	9
16	15	Guardian Alarm Company Southfield, Mich.	\$3,450,000	仓	86,813	na	na	\$50,750,000	385	7
17	17	CPI Security Systems Inc. Charlotte, N.C.	\$3,001,579	仓	81,209	\$3,522,000	\$875,000	\$41,141,000	280	4
18	22	Security Networks West Palm Beach, Fla.	\$2,775,000	仓	71,500	na	na	na	155	3

No. 14 − \$31,019 is from non-owned accounts. 📕 No. 15 − \$43,000 is from non-owned accounts. Sold to Golden Gate Capital in 2009. 📕 No. 18 − \$108,000 RMR is from non-owned accounts.

SDM 100. The Big Picture

DIVI 100. THE D	ig i lotar				
	2009	2008	2007	2006	
Total recurring monthly revenue	\$465.8 million*	\$439.1 million	\$413.1 million	\$409.6 million	
Total subscribers	12.6 million [†]	12.9 million	12.5 million	11.3 million	
Total annual revenue	\$8.2 billion**	\$8.0 billion	\$7.58 billion	\$6.95 billion	
Total residential sales revenue	\$157.4 million ^{††}	\$297.6 million	\$410.1 million	\$186.6 million	
Total non-residential sales revenue	\$2.31 billion ^{††}	\$2.35 billion	\$2.03 billion	\$4.71 billion	
SDM 100 Span a Thousand Locations		† Based on responses from or estimates of 9	on RMR of Dec. 31, 2009. Based on responses 16 firms. Not included: SSD Alarm Systems, Kern		
Business locations operated	1,010		n Security Services. ronic security system sales, installation, servi mated by SDM. Based on responses from 98 f		
Total employees	56,915***	† † Based on responses from or estimates sales/installation revenue to report in one	of 84 firms. Note: Some firms either did not c of the categories. Not included in Residential CSS; Devcon Security Services; Guardian Alarm	Sales Revenue are: ADT; Broadview Security;	
Full time employees	55,993	Alliance; Westec Intelligent Surveillance; S munications; Power Home Technologies; Ic Indianapolis; CenturyTel Security Systems;	SD Systems, Kern Security & Fire, Alpha Security on Security; SDA Security; Sonitrol of Tallahas Fire Protection Inc.; Yarnell Security Systems;	rity & Fire; Safeguard Security and Com- see; Sonitrol of Southwest Ohio; Sonitrol of Moon Security Services; Mijac Alarm; Secure	
Part time employees	922	US: Global Fire & Safety. Not included in Non-residential Sales Revenue are: Broadview Security; Protection O APX Alarm Security Solutions; Protect America Inc.; Devoon Security Services; Guardian Alarm Company; Sect Capital Alliance; SSD Systems, Kern Security & Fire, Alpha Security & Fire; Safeguard Security and Communic Technologies: NorthStar Alarm Services; toon Security; SDA Security; Sonitrol of Tallahassee; Sonitrol of South			
Acquisitions in 2009	65	Note: There was an anomaly contained in t	nell Security Systems; Moon Security Services; the reporting of the sales revenue figures which	n caused a significant change in 2009 totals.	

Source: 2010 SDM 100, SDM Magazine, May 2010

Accounts gained

Note: There was an anomaly contained in the reporting of the sales revenue figures which caused a significant change in 2009 totals. No. 60. Icon Security on Oct. 29, 2008, consummated a transaction with Golden Gate Capital, which had acquired Pinnacle Security in May 2008, and Pinnacle Security. As part of this transaction, Icon's sales force, technical force and much of the operational staff transferred to Pinnacle Security. Due to Icon Security's non-compete agreement with Pinnacle Security In 2009, Icon did not generate any new business in 2009 and only experienced revenue from accounts generated in prior year(s), which is RMR revenue

*** Based on responses from or estimates of 98 firms. Not included: SSD Alarm Systems, Kern Security Systems & Alpha Burglar & Fire; Koorsen Fire & Security.

The table, above, presents aggregate figures for the SDM 100 group of companies, which are ranked by their recurring monthly revenue — an industry standard of valuation of a security monitoring business. Most of the SDM 100 firms are privately held. Submitting recurring monthly revenue is required for ranking; other figures are not required but mostly provided. Most firms — but not all — also reported their total annual revenue, number of subscribers, and installation revenues. Therefore, one should exercise caution in using this information to extrapolate industry totals or to benchmark. Note: approximately seven companies that reported substantial residential sales revenue in 2008 did not report residential sales at all for 2009; therefore, it appears that residential took a drastic fall. In reality, if those firms are omitted from the calculation, residential sales were just about even with the prior year.

66,306



RANK 2010	RANK 2009	COMPANY	RECURRING MONTHLY REVENUE, DEC. 31, 2009	RMR COMPARED WITH DEC. 31, 2008	SUBSCRIBERS	SALES REVENUE, RES. INSTALLS	SALES REVENUE, Non-Res. Installs	GROSS REVENUE 2009 (\$ MIL)	FULL TIME EMPLOYEES	NO. OF Locations
19	19	Alarm Capital Alliance II LLC Media, Pa.	\$2,618,624	仓	95,430	na	na	\$29,131,659		1
20	18	AFA Protective Systems Inc. Syosset, N.Y.	\$2,335,000	仓	46,400	\$960,000	\$37,358,000	\$78,200,000	480	21
21	20	Safe Home Security Cromwell, Conn.	\$2,198,898	仓	76,661	\$750,000	\$82,500	\$27,615,000	149	4
22	21	Alarm Detection Systems Inc. Aurora, III.	\$2,159,766	仓	27,388	\$452,164	\$5,219,341	\$32,695,723	209	1
23	23	ADS Security Nashville, Tenn.	\$1,780,017	仓	64,680	\$2,845,000	\$4,037,000	\$31,057,191	239	14
24		Westec Intelligent Surveillance Coppell, Texas	\$1,732,000	Û	9,586	na	\$11,340,000	\$32,200,000	226	5
25	24	SAFE Security Companies San Ramon, Calif.	\$1,500,363	Û	54,861	\$395,900	\$33,549	na	76	1
26	26	Per Mar Security Services Davenport, lowa	\$1,260,500	仓	28,720	\$1,125,595	\$12,311,617	\$32,496,000	316	11
27	28	Ackerman Security Systems Atlanta, Ga	\$1,245,505	仓	56,591	\$4,398,786	\$4,548,468	\$24,387,570	172	1
28	25	SSD Systems, Kern Security & Fire, Alpha Security & Fire Anaheim, Calif.	\$1,229,418	仓	na	na	na	\$33,123,548		12
29	27	General Security Plainview, N.Y.	\$1,051,931	仓	42,193	\$1,104,560	\$4,293,673	\$19,649,558	161	8
30	29	EPS Security Grand Rapids, Mich.	\$996,415	仓	16,045	\$700,000	\$4,300,000	\$17,816,995	160	6

No. 20 − \$37,500 RMR is from non-owned accounts. No. 22 − \$42,409 RMR is from non-owned accounts. No. 23 − \$45,900 RMR is from non-owned accounts. No. 24 − Secured \$20 million in growth funding in 2009; earned at ETL certification for Central Command Center located in Des Moines, Iowa. No. 26 − \$19,730 RMR is from non-owned accounts. No. 27 − SDM's 2007 Dealer of the Year. No. 29 − \$135,087 RMR is from non-owned accounts.

profit margin despite a drop in gross sales. "The reason for this is we cut expenses to become more efficient while still providing excellent services. The recession forced us to think more critically about how we spend our time and money to increase efficiency and profitability," the company says.

Whatever it took to get out into the market and own it, that's what the SDM 100 did last year. The stronger markets, according to the dealers, were video surveillance, mass notification, fire alarm, "managed" access control, and personal emergency response systems (PERS). Some weak markets mentioned by the dealers were home systems integration and middle commercial due to "buildings going vacant" as businesses choked.

As in most years, SDM 100 leaders had mixed experiences on the performance of residential versus commercial. For some, residential was up, while commercial was flat. Other companies described the residential market as "non-existent" and said commercial business was very strong, in particular, the public sector.

"2009 was a mixed market," comments No. 8 ranked Vector Security, with headquarters in Pittsburgh. "The severe decline in builder business at the close of 2008 [was] leveled out by second-quarter 2009. However, the market remained weak throughout the year. Residential business was very price-driven, with fewer larger systems and more smaller package-type installations. We did see an increase in residential video in 2009."

Readers will note that the 2010 SDM 100 contains a substantial shift in rank for many companies. Not only was there change at the top — as the No. 6 and No. 7 companies switched places — but Westec Intelligent Surveillance entered the SDM 100 for the first time, landing at No. 24. In addition, both Safeguard Security and Communications and Sonitrol Security Systems of Hartford moved up six spots, and F.E. Moran Inc. moved up eight spots in the ranking. These changes contributed to many companies moving lower in rank, even though their RMR had increased.

The Objective

The SDM 100 has been published since 1991. Its primary objective is to measure consumer dollars gained by alarm companies, in order to present an account of the size of the market captured by the 100 largest security providers. SDM 100 firms are ranked by their recurring monthly revenue. RMR is the amount of contractually recurring revenues due from customers, for such services as monitoring, contracted service and system maintenance, and leasing of security systems. It is the revenue associated with the contractual agreement between an alarm company and its subscriber, and is typically the basis for valuation of an alarm company. RMR is the language of alarm company executives and is meaningful in comparative analysis among industry peers. Of the 100 security dealers ranked, 29 of them earned more than \$1 million in RMR in 2009.





RANK 2010	RANK 2009	COMPANY	RECURRING MONTHLY REVENUE, DEC. 31, 2009	RMR COMPARED WITH DEC. 31, 2008	SUBSCRIBERS	SALES REVENUE, RES. INSTALLS	SALES REVENUE, Non-Res. Installs	GROSS REVENUE 2009 (\$ MIL)	FULL TIME EMPLOYEES	NO. OF Locations
31	37	Safeguard Security and Communications Inc. Scottsdale, Ariz.	\$987,835	仓	20,600	na	na	\$24,850,141	133	3
32	30	Kimberlite Corp. Fresno, Calif.	\$929,628	$\hat{\mathbb{T}}$	6,919	\$97,551	\$3,154,161	\$15,469,166	105	7
33	32	New York Merchants Protective Co. Inc. Freeport, N.Y.	\$900,214	仓	18,568	\$137,000	\$843,000	\$11,366,360	107	1
34	31	Mountain Alarm Ogden, Utah	\$891,000	①	17,644	\$640,000	\$5,760,000	\$16,616,919	201	5
35	33	Sonitrol Pacific Portland, Ore.	\$828,490	①	10,178	\$75,600	\$1,644,400	\$13,595,909	84	5
36	34	First Alarm Aptos, Calif.	\$824,100	仓	13,000	\$757,600	\$3,030,400	\$13,447,355	110	4

No. 33 - \$34,218 RMR is from non-owned accounts. \blacksquare No. 34 - \$360,000 RMR is from non-owned accounts. \blacksquare No. 36 - \$50,000 RMR is from non-owned accounts.

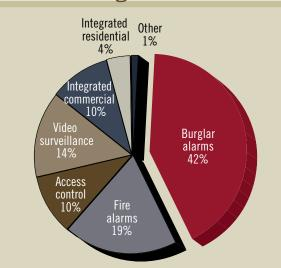
	TOP COMPANIE			BY		SIDENTIAL CUST			
RANK BY RE SUBSCRIBE	SIDENTAL RS COMPANY	RESIDENTIAL SUBSCRIBERS	TOTAL SUBSCRIBERS	SDM 100 RANK	RANK BY I SUBSCRIB	RESIDENTAL ERS COMPANY :	RESIDENTIAL SUBSCRIBERS	TOTAL SUBSCRIBERS	SDM 100 RANK
1	Broadview Security	1,291,050	1,359,000	2	30	Custom Security Systems Inc.	15,564	22,234	53
2	Monitronics International Inc.	522,826	522,403	4	31	AFA Protective Systems Inc.	12,600	46,400	20
3	Protection One	443,696	1,431,279	3	32	Doyle Security Systems Inc.	12,432	20,720	44
4	APX Alarm Security Solutions Inc.	349,980	349,980	6	33	Alarm Detection Systems Inc.	11,781	27,388	22
5	Slomin's Inc.	248,746	267,469	7	34	Per Mar Security Services	11,488	28,720	26
6	Guardian Protection Services	193,597	215,677	9	35	Alert Alarm of Hawaii	11,200	22,218	37
7	Vector Security Inc.	178,486	451,182	8	36	NorthStar Alarm Services, LLC	10,950	13,150	55
8	Protect America Inc.	151,284	151,284	13	37	A-Com Protection Services Inc.	10,880	16,738	54
9	Central Security Group	118,250	127,152	14	38	American Alarm and Communications Inc.	10,011	18,033	40
10	ASG Security	91,689	132,915	11	39	Protect Your Home	9,900	10,000	58
11	Devcon Security Services Corp.	84,000	138,000	15	40	F.E. Moran Inc. Alarm and Monitoring Service	es 9,005	17,146	49
12	Alarm Capital Alliance II LLC	79,970	95,430	19	41	Icon Security	8,916	8,916	60
13	CPI Security Systems Inc.	75,371	81,209	17	42	Matson Alarm Co. Inc.	8,300	18,041	51
14	Stanley CSS	73,000	597,000	5	43	Sonitrol Security Systems of Hartford Inc.	8,023	20,058	38
15	Safe Home Security	72,828	76,661	21	44	EPS Security	8,000	16,045	30
16	Security Networks	65,800	71,500	18	45	Post Alarm Systems	7,843	13,072	50
17	Interface Security Systems & The Greater Alarm Company (in Calif.)	63,212	197,910	12	46 47	Century Tel Security Systems Inc. Habitec Security Inc.	7,791 7,450	10,906 12,981	88 59
18	Bay Alarm Company	54,924	103,938	10	48	Mountain Alarm	7,430	17,644	34
19	Ackerman Security Systems	48,764	56,591	27	49		6,773	14,156	43
20	SAFE Security Companies	43,889	54,861	25	50	Security Equipment Inc. Acadiana Security Plus	6,540	10,065	72
21	ADS Security	42,042	64,680	23	51	All-Guard Alarm Systems Inc.	6,212	10,595	45
22	Crime Prevention Security Systems LLC	33,116	39,424	82	52	Alarmoo Inc.	6,123	15.624	52
23	General Security	28,269	42,193	29	53	Scarsdale Security Systems Inc.	5,535	13,838	66
24	EMC Security	25,910	28,789	46	54	Advent Security Corp.	5,431	7,241	79
25	Power Home Technologies Inc.	21,348	21,784	39	55	American Security Systems Inc.	5,245	13,112	56
26	Amherst Alarm Inc.	19,032	23,791	86	56	Security Systems of America	5,215	10,020	71
27	SecureNet Alarm Systems Inc.	18,910	25,047	42	57	Texana, San Angelo Security Service,	5,062	7,232	77
28	Blue Ridge Security Systems Inc.	16,020	32,358	63	5/	Supreme Security Service	5,002	1,232	//
29	Custom Security Systems	16,000	na	47	58	Yarnell Security Systems	5,030	8,336	91



RANK 2010	RANK 2009	COMPANY	RECURRING MONTHLY REVENUE, DEC. 31, 2009	RMR COMPARED WITH DEC. 31, 2008	SUBSCRIBERS	SALES REVENUE, RES. INSTALLS	SALES REVENUE, Non-Res. Installs	GROSS REVENUE 2009 (\$ MIL)	FULL TIME Employees	NO. OF Locations
37	36	Alert Alarm of Hawaii Honolulu, Hawaii	\$794,017	仓	22,218	\$1,563,366	\$1,558,678	\$12,690,813		4
38	44	Sonitrol Security Systems of Hartford Inc. Rocky Hill, Conn.	\$785,109	仓	20,058	\$325,000	\$3,750,000	\$11,377,377		4
39	42	Power Home Technologies Inc. Raleigh, N.C.	\$779,837	仓	21,784	na	na	\$13,133,577	106	13
40	35	American Alarm and Communications Inc. Arlington, Mass.	\$773,144	Û	18,033	\$3,687,000	\$7,486,000	\$22,663,249	145	4
41	38	Sonitrol of Sacramento & Sonitrol of Orange County Roseville, Calif.	\$702,804	仓	4,053	\$26,000	\$2,907,735	\$12,068,415	49	2
42	39	SecureNet Alarm Systems Inc. Maize, Kansas	\$636,117	仓	25,047	\$534,209	\$686,664	\$9,114,530	120	4
43	43	Security Equipment Inc. Omaha, Neb.	\$591,229	仓	14,156	\$870,803	\$8,533,265	\$17,791,280	126	4
44	45	Doyle Security Systems Inc. Rochester, N.Y.	\$587,592	仓	20,720	\$683,973	\$2,351,083	\$10,246,491	84	4
45	46	All-Guard Alarm Systems Inc. Hayward, Calif.	\$555,000	仓	10,595	\$358,000	\$1,050,000	\$8,173,440	58	2
46	50	EMC Security Suwanee, Ga.	\$547,751	仓	28,789	\$3,000,000	\$920,000	\$9,366,757	86	2
47	47	Custom Security Systems Lacey, Wash.	\$518,095	仓	na	\$333,432	\$1,447,000	\$9,283,000	103	3

■ No. 38 – \$30,576 RMR is from non-owned accounts. ■ No. 44 – \$31,371 RMR is from non-owned accounts. Won Better Business Bureau's Torch Award for Marketplace Excellence. No. 45 – Purchased Binkley Alarm Company in Santa Rosa and opened branch office. No. 46 – Purchased and moved into 20,000 sq. ft. stand-alone building on four acres to house administration, operations, sales showroom and redundant monitoring facility. No. 47 - \$218,932 RMR is from non-owned accounts.

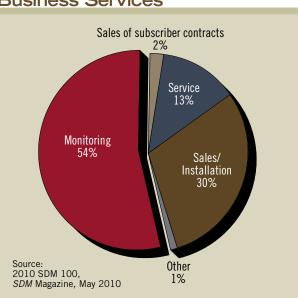
Dealer Revenue Across Product Categories



Source: 2010 SDM 100, SDM Magazine, May 2010

Security alarm companies derive their revenue from a wide variety of product categories, including the most sizeable, burglar alarm systems, which comprised 42 percent of dealers' revenue in 2009. One SDM 100 dealer comments that 2009 brought innovation in products, which was excellent for sales.

Dealer Revenue Across Business Services



Security alarm companies derive their revenue from a wide variety of service categories, including the most sizeable, monitoring, which gained 7 percentage points in 2009. As most dealers expected would happen in 2009, sales and installation overall declined, and sales revenue now comprises 30 percent of the total.



RANK 2010	RANK 2009	COMPANY	RECURRING MONTHLY REVENUE, DEC. 31, 2009	RMR COMPARED WITH DEC. 31, 2008	SUBSCRIBERS	SALES REVENUE, RES. INSTALLS	SALES REVENUE, NON-RES. INSTALLS	GROSS REVENUE 2009 (\$ MIL)	FULL TIME Employees	NO. OF Locations
48	52	Sonitrol Security Systems of Buffalo, Rochester, Toronto Buffalo, N.Y.	\$504,811	仓	5,487	\$22,500	\$3,325,979	\$9,776,054	86	3
49	57	F.E. Moran Inc. Alarm and Monitoring Services Champaign, III.	\$489,367	仓	17,146	\$1,320,211	\$5,827,491	\$14,721,415	110	6
50	48	Post Alarm Systems Arcadia, Calif.	\$486,686	Û	13,072	\$1,130,000	\$2,600,000	\$10,181,341	119	2
51	51	Matson Alarm Co. Inc. Fresno, Calif.	\$479,024	仓	18,041	\$400,000	\$1,513,944	\$8,068,136	56	5
52	49	Alarmco Inc. Las Vegas, Nev.	\$471,118	Û	15,624	\$269,466	\$590,160	\$7,087,249	90	1
53	53	Custom Security Systems Inc. Baton Rouge, La.	\$461,050	仓	22,234	\$1,770,450	\$758,764	\$8,708,087	49	1
54	59	A-Com Protection Services Inc. Columbus, Ga.	\$451,036	仓	16,738	\$785,015	\$1,367,748	\$6,748,127	63	5
55	60	NorthStar Alarm Services, LLC Orem. Utah	\$444,228	仓	13,150	\$138,648	na	\$5,302,444	19	1
56	62	American Security Systems Inc.	\$444,000	仓	13,112	\$750,000	\$2,500,000	\$8,875,673	59	1
57	56	Long Island City, N.Y. The Protection Bureau	\$426,176	仓	6,760	\$122,000	\$6,515,500	\$13,500,000	89	2
58	77	Exton, Pa. Protect Your Home	\$420,000	仓	10,000	\$5,355,000	\$400,000	\$224,000,000	1,393	135
59		Indianapolis, Ind. Habitec Security Inc.	\$416,201	仓	12,981	\$768,797	\$1,979,619	\$8,648,085	85	3
60	64	Toledo, Ohio Icon Security	\$415,333	仓	8,916	na	na	\$6,443,121	15	1
61	55	Provo, Utah SDA Security Son Right Collif	\$404,042	Û	na	na	na	\$8,977,670	81	2
62	58	San Diego, Calif. Sonitrol of Tallahassee Inc.	\$382,838	仓	6,827	na	na	\$7,448,722	52	3
63	65	Tallahassee, Fla. Blue Ridge Security Systems Inc.	\$375,174	仓	32,358	\$418,000	\$8,628,385	\$9,046,385	69	3
64	61	Anderson, S.C. Sonitrol Tri-County	\$367,935	仓	5,842	\$1,500	\$2,148,948	\$7,114,913	41	3
65	63	Farmington Hills, Mich. JMG Security Systems Inc.	\$346,808	Û	7,240	\$25,000	\$5,300,000	\$10,683,680	65	2
66	68	Fountain Valley, Calif. Scarsdale Security Systems Inc.	\$342,000	仓	13,838	\$625,000	\$3,190,000	\$9,527,279	65	2
67	66	Scarsdale, N.Y. Electronix Systems Central Station Alarms Inc. Huntington Station, N.Y.	\$333,311	仓	12,825	\$711,102	\$2,810,234	\$8,500,000	71	1
68	69	Peak Alarm Co. Inc. Salt Lake City, Utah	\$332,879	仓	9,717	\$321	\$1,284	\$6,208,000	58	4
69	67	Sonitrol of Southwest Ohio Mason, Ohio	\$328,753	仓	8,224	na	na	\$6,089,403	43	2
70	70	Washington Alarm Inc. Seattle, Wash.	\$302,740	仓	5,205	\$94,000	\$741,000	\$4,960,000	42	1
71	76	Security Systems of America Pittsburgh, Pa.	\$296,365	仓	10,020	\$446,000	\$1,253,000	\$6,049,059	69	4
72	74	Acadiana Security Plus Broussard, La.	\$293,500	仓	10,065	\$1,311,456	\$1,370,249	\$6,533,455	57	1
73	72	Safe Systems, Inc. Louisville, Colo.	\$290,120	仓	10,357	\$289,339	\$2,018,291	\$6,537,162	52	1
74	73	Richmond Alarm Co.	\$286,617	仓	7,459	\$940,000	\$1,001,988	\$6,050,577	68	2
75	79	Richmond, Va. Koorsen Fire & Security Indianapolis, Ind.	\$272,371	仓	8,462	\$258,000	\$11,719,000	\$67,999,067	na	21

■ No. 48 – \$14,000 RMR is from non-owned accounts. ■ No. 54 – \$49,676 RMR is from non-owned accounts. ■ No. 61 – In 2009, took 12 disparate systems that did not interface and replaced with a Sedona Office ERP system. In the process of integrating a new GPS system, going paperless on document imaging and billing. Reduction in RMR was due to a large corporation merger of a customer that operates its own monitoring. ■ No. 63 – \$63,028 RMR is from non-owned accounts. ■ No. 66 – \$7,500 RMR is from non-owned accounts. ■ No. 67 – \$83,000 RMR is from non-owned accounts. ■ No. 71 – \$37,106 RMR is from non-owned accounts. ■ No. 73 – \$19,274 RMR is from non-owned accounts. ■ No. 74 – \$80,013 RMR is from non-owned accounts. ■ No. 75 – Acquisition of Ohio Electronic Protection; secured multi-million dollar, multi-year agreement to upgrade a major healthcare provider's security infrastructure nationwide, partnering with Security Net.





RANK 2010	RANK 2009	COMPANY	RECURRING MONTHLY REVENUE, DEC. 31, 2009	RMR COMPARED WITH DEC. 31, 2008	SUBSCRIBERS	SALES REVENUE, RES. INSTALLS	SALES REVENUE, Non-Res. Installs	GROSS REVENUE 2009 (\$ MIL)	FULL TIME Employees	NO. OF LOCATIONS
76	71	World Wide Security & GC Alarm Inc. Garden City, N.Y.	\$267,000	Û	11,400	\$985,000	\$839,000	\$5,600,000	104	1
77		Texana, San Angelo Security Service, Supreme Security Service Carrollton, Texas	\$256,300	仓	7,232	\$608,000	\$912,000	\$4,493,000	51	4
78	75	Pacific Alarm Systems Inc. Culver City, Calif.	\$253,078	$\hat{\mathbb{T}}$	4,079	\$117,000	\$454,226	\$3,875,588	39	na
79	80	Advent Security Corp. Oreland, Pa.	\$250,436	仓	7,241	\$522,500	\$450,000	\$4,198,088	32	1
80	82	Gillmore Security Systems Inc. Oakwood Village, Ohio	\$243,509	仓	5,385	\$443,302	\$448,860	\$3,924,498	40	1
81	81	Sonitrol of Indianapolis Inc. Indianapolis, Ind.	\$241,140	仓	1,989	na	\$1,097,864	\$4,196,889	30	1
82	92	Crime Prevention Security Systems LLC Gainesville, Fla.	\$238,649	仓	39,424	\$1,329,770	\$445,920	\$4,861,446	54	2

[■] No. 76 – \$30,000 RMR is from non-owned accounts. No. 82 – In 2009, opened a redundant monitoring center in conjunction with partner in Atlanta; increased total monitored customer base to nearly 40,000. Improved central station facilities by installing Surgard System III receivers, adding workstations, and upgrading phone system.

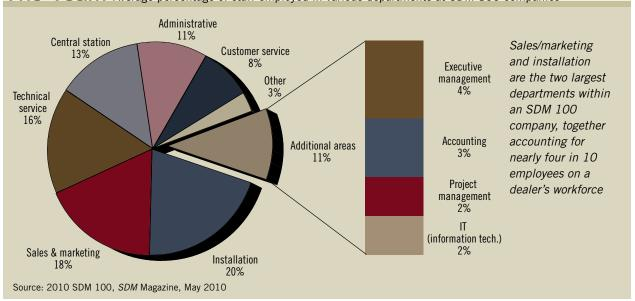
RANK B NSTALLAT REVENU	TION INS	I-RESIDENTIAL TALLATIONS 2009		SDM 100 RANK	RANK BY INSTALLAT REVENU	TON	NON-RESIDENTIAL INSTALLATIONS 2009	NON- RESIDENTIAL REVENUE	SDM 100 RANK
1	ADT Security Services Inc.	na	\$1,700,000,000e	1	27	Sonitrol Security Systems of Buffalo), 221	\$3,325,979	48
2	Stanley CSS	na	\$252,997,000	5	00	Rochester, Toronto	010	40 100 000	66
3	Vector Security Inc.	3,987	\$55,423,000	8	28	Scarsdale Security Systems Inc.	910	\$3,190,000	
4	AFA Protective Systems Inc.	6,300	\$37,358,000	20	29	Kimberlite Corp.	489	\$3,154,161	
5	ASG Security	12,373	\$24,329,000	11	30	First Alarm	1,203	\$3,030,400	
6	Slomin's Inc.	1,660	\$23,633,222	7	31	Sonitrol of Sacramento & Sonitrol of Orange County	396	\$2,907,735	41
7	Interface Security Systems & The Greater Alarm Company (in Calif.)	6,007	\$17,518,699	12	32	Electronix Systems Central Station Ala	rms Inc. 488	\$2,810,234	67
8	Per Mar Security Services	1,532	\$12,311,617	26	33	Post Alarm Systems	335	\$2,600,000	50
9	Koorsen Fire & Security	1,160		75	34	American Security Systems Inc.	100	\$2,500,000	56
10	Westec Intelligent Surveillance	1,463	\$11,340,000	24	35	Doyle Security Systems Inc.	810	\$2,351,083	44
11	Bay Alarm Company	7,740	\$11,050,000	10	36	Sentry Security	75	\$2,320,000	87
12	Guardian Protection Services	4,397	\$9,469,038	9	37	Sonitrol Tri-County	420	\$2,148,948	64
13	Blue Ridge Security Systems Inc.	1,290	\$8,628,385	63	38	Safe Systems, Inc.	545	\$2,018,291	73
14	Security Equipment Inc.	760	\$8,533,265	43	39	Habitec Security Inc.	726	\$1,979,619	59
15	American Alarm and Communications Inc	. 4,200	\$7,486,000	40	40	Sonitrol & ADR Security Services	140	\$1,724,055	94
16	The Protection Bureau	628	\$6,515,500	57	41	Sonitrol Pacific	419	\$1,644,400	35
17	Custom Alarm	635	\$6,342,726	95	42	Alert Alarm of Hawaii	1,150	\$1,558,678	37
18	F.E. Moran Inc. Alarm and	2,157	\$5,827,491	49	43	Matson Alarm Co. Inc.	785	\$1,513,944	51
	Monitoring Services		. , ,		44	Custom Security Systems	580	\$1,447,000	47
19	Mountain Alarm	1,378	\$5,760,000	34	45	Acadiana Security Plus	na	\$1,370,249	72
20	JMG Security Systems Inc.	310	\$5,300,000	65	46	A-Com Protection Services Inc.	224	\$1,367,748	54
21	Alarm Detection Systems Inc.	1,131	\$5,219,341	22	47	Select Security	200	\$1,300,000	83
22	Ackerman Security Systems	1,666	\$4,548,468	27	48	Sonitrol of New Orleans, Inc.	42	\$1,277,000	100
23	EPS Security	800	\$4,300,000	30	49	Security Systems of America	140	\$1,253,000	71
24	General Security	870	\$4,293,673	29	50	Sonitrol of Indianapolis Inc.	140	\$1,097,864	81
25	ADS Security	1,672	\$4,037,000	23	51	All-Guard Alarm Systems Inc.	294	\$1,050,000	45
26	Sonitrol Security Systems of Hartford Inc	. 415	\$3,750,000	38	52	Valley Alarm	245	\$1,012,300	84



RANK 2010	RANK 2009	COMPANY	RECURRING MONTHLY REVENUE, DEC. 31, 2009	RMR COMPARED WITH DEC. 31, 2008	SUBSCRIBERS	SALES REVENUE, RES. INSTALLS	SALES REVENUE, Non-res. Installs	GROSS REVENUE 2009 (\$ MIL)	FULL TIME Employees	NO. OF Locations
83	91	Select Security Lancaster, Pa.	\$235,000	仓	6,197	\$500,000	\$1,300,000	\$5,115,000	60	5
84	83	Valley Alarm Sun Valley, Calif.	\$233,602	仓	7,158	\$88,280	\$1,012,300	\$3,795,300	23	1
85		Sentry Alarm Systems Monterey, Calif.	\$224,587	$\hat{\mathbf{U}}$	6,249	\$312,000	\$507,000	\$3,994,030	35	2
86	93	Amherst Alarm Inc. Amherst, N.Y.	\$223,337	仓	23,791	\$1,179,200	\$113,300	\$5,043,787	53	1
87	96	Sentry Security Wheeling, III.	\$222,285	仓	3,420	\$300,000	\$2,320,000	\$5,715,400	21	1
88	84	Century Tel Security Systems Inc. Monroe, La.	\$209,264	仓	10,906	na	na	\$4,838,819	44	1
89	88	Bonds Alarm Co. Inc. Phoenix, Ariz.	\$202,495	①	6,240	\$473,900	\$315,885	\$3,375,171	29	2
90	90	Fire Protection Inc. Everett, Wash.	\$202,000	仓	5,352	na	na	\$10,200,000	55	3
91	89	Yarnell Security Systems Lancaster, Pa.	\$201,985	介	8,336	na	na	\$4,800,000	43	1
92	86	Moon Security Services Inc. Pasco, Wash.	\$199,000	仓	na	na	na	\$6,500,000	78	3
93	85	CIA Security Fishkill, N.Y.	\$198,591	介	5,400	\$200,000	na	\$4,450,000	50	1
94	99	Sonitrol & ADR Security Services Lexington, Ky.	\$192,807	仓	2,538	\$292,870	\$1,724,055	\$5,576,652	34	1
95	94	Custom Alarm Rochester, Minn.	\$190,510	仓	11,134	\$463,967	\$6,342,726	\$10,172,687	63	3
96	95	Mijac Alarm Rancho Cucamonga, Calif.	\$182,642	仓	10,729	na	na	\$3,961,910	27	1
97	99	Secure US Morgantwon, W.V.	\$177,800	仓	7,461	na	na	\$4,600,000	43	2
98		Haig Service Corp. Green Brook, N.J.	\$176,000	仓	2,517	\$125,000	\$1,000,000	\$4,700,000	35	3
99	86	Global Fire & Safety Inc. Denver, Colo.	\$173,000	Û	585	na	\$10,000	\$2,680,000	26	1
100		Sonitrol of New Orleans, Inc. Metairie, La.	\$161,120	\Leftrightarrow	1,999	\$21,100	\$1,277,000	\$3,300,000	31	1

No. 83 – Integrated six small, independent companies into company. ■ No. 86 – \$50,073 RMR is from non-owned accounts. ■ No. 91 – \$9,349 RMR is from non-owned accounts.







20th A	Inniversary								
	RAN	K BY	TOTA	LA	NN	UAL REVENUE			
RANK By Total Revenue	COMPANY	TOTAL GROSS Revenue, 2009 (\$ MIL)	TOTAL GROSS Revenue, 2008 (\$ MIL)	SDM 100 Rank	RANK By Total Revenue	COMPANY	TOTAL GROSS Revenue, 2009 (\$ MIL)	REVENUE, 2008	SDM 100 Rank
1	ADT Security Services Inc. \$4	4,200,000,000	\$4,200,000,000	1	58	Custom Security Systems Inc.	\$8,708,087	\$8,480,916	53
		\$565,100,000	\$532,300,000			Habitec Security Inc.	\$8,648,085	na	59
	•	\$465,300,000	\$450,000,000	5	60	Electronix Systems Central Station Alarms Inc.	\$8,500,000	\$8,100,000	67
		\$368,052,000	\$372,021,000			All-Guard Alarm Systems Inc.	\$8,173,440	\$8,247,079	45
		\$253,329,000	\$207,716,000		62	Matson Alarm Co. Inc.	\$8,068,136	\$8,460,606	51
		\$224,000,000	\$107,418,171		63	Sonitrol of Tallahassee Inc.	\$7,448,722	\$7,531,800	62
	Slomin's Inc.	\$203,064,134	\$190,295,806		64	Sonitrol Tri-County	\$7,114,913	\$7,600,640	64
8		\$174,000,000	\$176,000,000		65	Alarmco Inc.	\$7,087,249	\$7,534,656	52
	•	\$142,138,412	\$157,170,745		66	A-Com Protection Services Inc.	\$6,748,127	\$7,023,390	54
	-	\$123,805,684	\$127,645,878			Safe Systems, Inc.	\$6,537,162	\$7,311,252	73
	ASG Security	\$94,665,000	\$81,807,900			Acadiana Security Plus	\$6,533,455	\$6,916,712	72
	Bay Alarm Company	\$89,567,000	\$88,796,000		69	Moon Security Services Inc.	\$6,500,000	\$6,052,982	92
	AFA Protective Systems Inc.	\$78,200,000	\$81,807,000		70	Icon Security	\$6,443,121	\$17,600,000	60
	Koorsen Fire & Security	\$67,999,067	\$26,780,176			Peak Alarm Co. Inc.	\$6,208,000	\$6,817,880	68
	Interface Security Systems & The Greater	\$67,501,021	\$69,880,082		72	Sonitrol of Southwest Ohio	\$6,089,403	\$6,626,716	69
	Alarm Company (in Calif.)				73	Richmond Alarm Co.	\$6,050,577	\$6,476,842	74
	Devcon Security Services Corp.	\$54,000,000	\$55,000,000	15		Security Systems of America	\$6,049,059	\$6,106,257	71
	Guardian Alarm Company	\$50,750,000	\$50,700,000			Sentry Security	\$5,715,400	\$5,370,290	87
	Central Security Group	\$42,342,601	\$37,288,424			World Wide Security & GC Alarm Inc.	\$5,600,000	\$6,100,000	76
	Protect America Inc.	\$41,500,000	\$40,100,000			Sonitrol & ADR Security Services	\$5,576,652	\$5,506,487	94
	CPI Security Systems Inc.	\$41,141,000	\$40,000,000			NorthStar Alarm Services, LLC	\$5,302,444	\$3,745,591	55
	SSD Systems, Kern Security & Fire,	\$33,123,548	\$33,863,749			Select Security	\$5,115,000	\$5,000,000	83
	Alpha Security & Fire	Ψου, ΣΕΞ, Ξ	***		80	Amherst Alarm Inc.	\$5,043,787	\$4,839,194	86
	Alarm Detection Systems Inc.	\$32,695,723	\$33,691,545	22		Washington Alarm Inc.	\$4,960,000	\$5,210,000	70
	Per Mar Security Services	\$32,496,000	\$36,302,109			Crime Prevention Security Systems LLC	\$4,861,446	\$5,544,765	82
	Westec Intelligent Surveillance	\$32,200,000	φου,σο <u>υ</u> ,103			Century Tel Security Systems Inc.	\$4,838,819	\$4,803,695	88
	ADS Security	\$31,057,191	\$31,825,647		84	Yarnell Security Systems	\$4,800,000	\$4,910,642	91
	Alarm Capital Alliance II LLC	\$29,131,659	\$25,555,000			Haig Service Corp.	\$4,700,000	\$4,500,000	98
	Safe Home Security	\$27,615,000	\$23,231,807		86	Secure US	\$4,600,000	\$4,600,000	97
	Safeguard Security and Communications Inc.	\$24,850,141	\$30,117,000		87	Texana, San Angelo Security Service,	\$4,493,000	\$13,629,674	77
	Ackerman Security Systems	\$24,387,570	\$23,222,506			Supreme Security Service	ψτ,του,υυυ	Ψ10,020,07.	,,
	American Alarm and Communications Inc.	\$22,663,249	\$20,350,458			CIA Security	\$4,450,000	\$4,909,000	93
	General Security	\$19,649,558	\$19,148,499			Advent Security Corp.	\$4,198,088	\$4,436,441	79
	EPS Security	\$17,816,995	\$19,675,805		90	Sonitrol of Indianapolis Inc.	\$4,196,889	\$4,900,007	81
	Security Equipment Inc.	\$17,791,280	\$16,361,244			Sentry Alarm Systems	\$3,994,030	φ+,300,007 na	85
	Mountain Alarm	\$16,616,919	\$18,557,958			Mijac Alarm	\$3,961,910	\$3,647,449	96
	Kimberlite Corp.	\$15,469,166	\$16,972,922			Gillmore Security Systems Inc.	\$3,924,498	\$4,335,704	80
	F.E. Moran Inc. Alarm and Monitoring Services	\$14,721,415	\$17,155,448			Pacific Alarm Systems Inc.	\$3,875,588	\$4,260,577	78
	Sonitrol Pacific	\$13,595,909	\$14,106,870		95	Valley Alarm	\$3,795,300	\$3,875,271	84
	The Protection Bureau	\$13,500,000	\$15,082,129		96	Bonds Alarm Co. Inc.	\$3,375,171	\$3,485,784	
	First Alarm	\$13,447,355	\$17,262,000			Sonitrol of New Orleans, Inc.	\$3,300,000		100
	Power Home Technologies Inc.	\$13,447,533	\$9,642,466			Global Fire & Safety Inc.	\$2,680,000	\$3,132,598	99
	Alert Alarm of Hawaii	\$12,690,813	\$12,741,130			Security Networks	φ2,000,000 na	\$22,500,000	18
	Sonitrol of Sacramento & Sonitrol of Orange County		\$3,588,952			SAFE Security Companies	na na		25
	Sonitrol Security Systems of Hartford Inc.	\$12,000,413	\$12,003,985		100	SALE Security companies	IIū	Ilu	LU
	New York Merchants Protective Co. Inc.	\$11,366,360	\$12,003,383			La Dissalance the CD	1 1 0 0 r	Store alice	
	JMG Security Systems Inc.	\$10,683,680	\$10,230,278		HO	w to Purchase the SD	M TOO L	Jirecto	ry
	Doyle Security Systems Inc.	\$10,005,000	\$9,763,187						
	Fire Protection Inc.	\$10,240,491	\$10,200,000			ouldn't it be useful to have more			
	Post Alarm Systems	\$10,200,000	\$9,200,000		ea	ach of the 100 firms ranked here?	The 2010	SDM 100	
	Custom Alarm	\$10,161,341	. , ,		Di	irectory includes contact names,	mailing add	lresses,	
	Sonitrol Security Systems of Buffalo, Rochester, Toroni		\$10,306,553 \$10,249,343			elephone numbers, Web site URLs			
30	Sometion Security Systems of Durraio, Rochester, Toront	10 \$3,770,034	\$10,249,343	40			, branch of		

Wouldn't it be useful to have more information about each of the 100 firms ranked here? The 2010 SDM 100 Directory includes contact names, mailing addresses, telephone numbers, Web site URLs, branch office locations, product buyer names, installation data, revenue sources, and more. The SDM 100 Directory comes in Microsoft Excel format. To order the SDM 100 Directory, contact Heidi Fusaro at (630) 694-4026 or by e-mail to fusaroh@bnpmedia.com.



Scarsdale Security Systems Inc.

SecureNet Alarm Systems Inc.

Blue Ridge Security Systems Inc.

American Security Systems Inc.

Custom Security Systems

EMC Security

SDA Security

\$9,527,279

\$9,366,757

\$9,283,000

\$9,114,530

\$9,046,385

\$8,977,670

\$8,875,673

\$11,002,369 66

\$9,723,200 47

\$7,800,700 63

\$8,702,710 56

\$9,800,000 61

46

na 42

\$9,532,882

51

52

53

54

55

56

57



SDM 100 ALPHABETICAL INDEX TO COMPANIES

COMPANY	SDM 100 RANK	COMPANY SDM	100 RANK
Acadiana Security Plus	72	Monitronics International Inc.	4
Ackerman Security Systems	27	Moon Security Services Inc.	92
A-Com Protection Services Inc.	54	Mountain Alarm	34
ADS Security	23	New York Merchants Protective Co. Inc.	33
ADT Security Services Inc.	1	NorthStar Alarm Services, LLC	55
Advent Security Corp.	79	Pacific Alarm Systems Inc.	78
AFA Protective Systems Inc.	20	Peak Alarm Co. Inc.	68
Alarm Capital Alliance II LLC	19	Per Mar Security Services	26
Alarm Detection Systems Inc.	22	Post Alarm Systems	50
Alarmco Inc.	52	Power Home Technologies Inc.	39
Alert Alarm of Hawaii	37	Protect America Inc.	13
All-Guard Alarm Systems Inc.	45	Protect Your Home	58
American Alarm and Communication		Protection One	3
American Security Systems Inc.	56	Richmond Alarm Co.	74
Amherst Alarm Inc.	86	Safe Home Security	21
APX Alarm Security Solutions Inc.	6	SAFE Security Companies	25
ASG Security	11	Safe Systems, Inc.	73
Bay Alarm Company	10	Safeguard Security and Communications I	
Blue Ridge Security Systems Inc.	63	Scarsdale Security Systems Inc.	66
Bonds Alarm Co. Inc.	89	SDA Security	61
Broadview Security	2	Secure US	97
Central Security Group	14	SecureNet Alarm Systems Inc.	42
Century Tel Security Systems Inc.	88	Security Equipment Inc.	43
CIA Security	93	Security Networks	18
CPI Security Systems Inc.	17	Security Systems of America	71
Crime Prevention Security Systems		Select Security	83
Custom Alarm	95	Sentry Alarm Systems	85
Custom Security Systems	47	Sentry Security	87
Custom Security Systems Inc.	53	Slomin's Inc.	7
Devcon Security Services Corp.	15	Sonitrol & ADR Security Services	94
Doyle Security Systems Inc.	44	Sonitrol of Indianapolis Inc.	81
Electronix Systems Central Station		Sonitrol of New Orleans, Inc.	100
EMC Security	46	Sonitrol of Sacramento & Sonitrol	41
EPS Security	30	of Orange County	
F.E. Moran Inc. Alarm	49	Sonitrol of Southwest Ohio	69
and Monitoring Services	00	Sonitrol of Tallahassee Inc.	62
Fire Protection Inc.	90	Sonitrol Pacific	35
First Alarm	36	Sonitrol Security Systems of Buffalo,	48
General Security	29	Rochester, Toronto	20
Gillmore Security Systems Inc.	80	Sonitrol Security Systems of Hartford Inc.	38
Global Fire & Safety Inc.	99	Sonitrol Tri-County	64
Guardian Alarm Company Guardian Protection Services	16 9	SSD Systems, Kern Security & Fire,	28
		Alpha Security & Fire	_
Habitec Security Inc.	59	Stanley CSS	5
Haig Service Corp. Icon Security	98 60	Texana, San Angelo Security Service,	77
Interface Security Systems &	12	Supreme Security Service The Protection Bureau	57
The Greater Alarm Company (in Company)			
JMG Security Systems Inc.	-	Valley Alarm	84
Kimberlite Corp.	65 32	Vector Security Inc. Washington Alarm Inc.	8 70
Koorsen Fire & Security	75	Westec Intelligent Surveillance	24
Matson Alarm Co. Inc.	75 51	World Wide Security & GC Alarm Inc.	76
Mijac Alarm	96	Yarnell Security Systems	91
mijac Alailii	50	ramen decurry dystems	51

How to Read the SDM 100

The 2010 SDM 100 ranks U.S. companies that provide electronic security systems and services to both residential and non-residential customers. This ranking is based on information provided to or, in few cases, estimated by *SDM*. Ranked companies were asked to submit either an audited or reviewed financial statement, or a copy of their income tax return showing total gross receipts for the stated period. A vast majority of the firms ranked are privately held.

The main table, which begins on page 49, ranks 100 firms by their recurring monthly revenue (RMR) of December 31, 2009. The firm with the highest RMR is ranked as No. 1, and so on. For each of the 100 companies, the following information is provided, from left to right:

- Current year rank, which is based on December 31, 2009, RMR. (If two firms have identical RMR, then the total gross revenue for 2009 is the second determining factor used for ranking.)
- Prior year rank.
- Company name, as used in the marketplace, and headquarters location.
- Amount of recurring monthly revenue (RMR) billed on December 31, 2009.
- Indication of whether the RMR amount increased, decreased or stayed the same as RMR of December 31, 2008.
- Number of subscribers (recurring-billable customers) that each firm counted at year-end 2009.
- Amount of sales revenue from residential system installations in 2009.
- Amount of sales revenue from non-residential system installations in 2009.
- Total gross revenue in millions of dollars.
 This number represents total revenue in calendar-year or (the company's) fiscal-year 2009 from security system sales/installation, service, leasing, and monitoring.
- Number of full-time employees.
- Number of business locations, including headquarters.

Note: An e following the figure indicates it is an SDM estimate

To find a firm by name, use the alphabetical index at left.

Questions about the SDM 100 must be sent in writing to: *SDM* Magazine, attention Editor, BNP Media, 1050 IL Route 83, Suite 200, Bensenville, III. 60106. Questions and comments also may be e-mailed to the Editor at stepanekl@bnpmedia.com

